

### **Brand Guidelines**

**April 2021** 

## The logo







# The negative logo







### The logo - size and exclusion zone





Digital minimum width = 240px



;-----i

Print minimum width = 52mm

You should always avoid placing text or any other graphic elements near the logo.

Where space permits, the ideal amount of room you should leave is indicated by the shaded area. This measurement is based on the height of the "P" in PRINCIPLE.

## Correct logo usage



Don't apply the logo to similarly coloured backgrounds, all components must be clearly visible.



Don't change the colours of the logo



Don't rearrange or resize any of the elements in the logo.



Don't add special effects to the logo. This includes drop-shadows, blurring, gradients and reflections.



Don't distort, skew or warp the logo

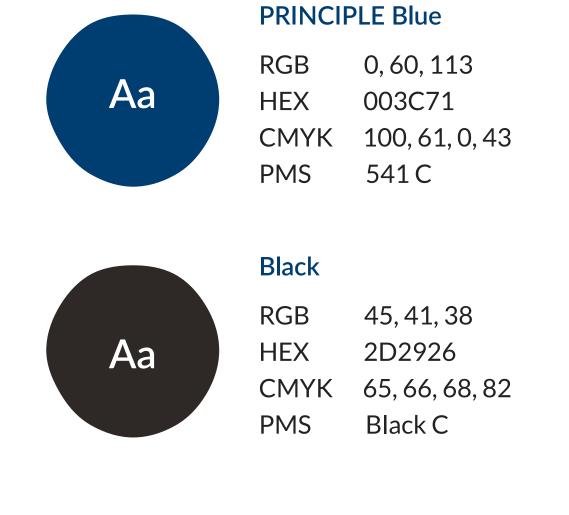


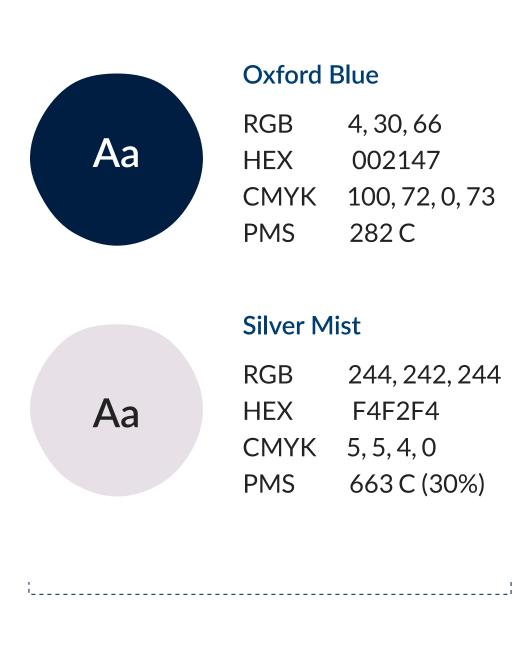
Don't replicate the logo with a different font

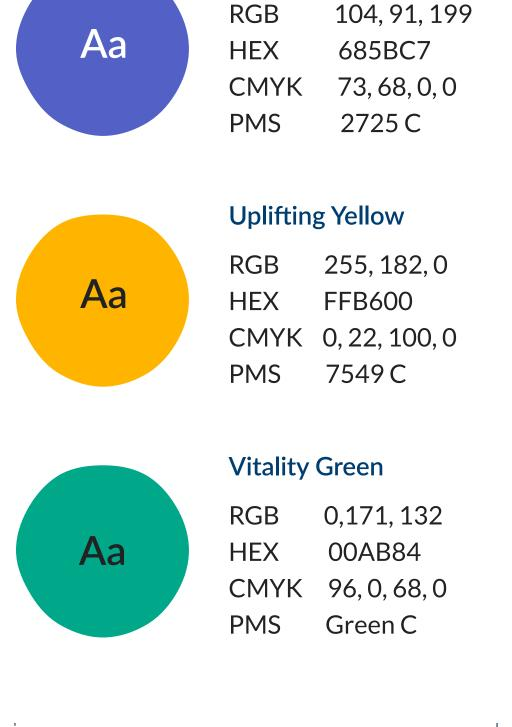


Don't rotate the logo

### Colour palette







Purple Pop

Primary colours (text and headings)

Secondary neutral colours (backgrounds)

Accent colours

### **Typography**

#### **Lato Bold**

0123456789!@£\$%^&\*
ABCDEFGHIJKLMNOPQRSTUVWXYZ
abcdefghijklmnopqrstuvwxyz

#### **Lato Semibold**

0123456789!@£\$%^&\*
ABCDEFGHIJKLMNOPQRSTUVWXYZ
abcdefghijklmnopqrstuvwxyz

#### Lato Regular

0123456789!@£\$%^&\* ABCDEFGHIJKLMNOPQRSTUVWXYZ abcdefghijklmnopqrstuvwxyz

#### **Download Lato here:**

https://fonts.google.com/specimen/Lato?preview.text\_type=custom

Heading style

# Lorem ipsum dolor sit amet

Standfirst

Lorem ipsum dolor sit amet, consectetuer adipiscing elit sed diam nibh

Body

Lorem ipsum dolor sit amet, cons ectetuer adipiscing elit, sed diam nonummy nibh euismod tincidunt ut laoreet dolore magna aliquam erat volutpat. Ut wisi enim ad minim veniam, quis nostrud exerci tation ullamcorper suscipit lobortis nisl ut aliquip ex ea commodo consequat.

Lorem ipsum dolor sit amet, consectetuer adipiscing elit, sed diam nonummy nibh euismod tincidunt ut laoreet dolore magna aliquam erat volutpat. Ut wisi enim ad minim veniam, quis nostrud exerci tation ullamcorper suscipit lobortis nisl ut aliquip.

Subheading

#### Vel illum dolore eu feugiat nulla

Adipiscing elit, sed diam nonummy nibh euismod tincidunt ut laoreet dolore magna aliquam erat volutpat. Ut wisi enim ad minim veniam, quis nostrud exerci tation ullamcorper suscipit lobortis nisl ut aliquip.

### Typography - accent line

The accent line is primarily used for headings and callout text. The accent line can be any colour from the colour palette on page 6.

The line length should extend to x2 the cap line height of the accompanying heading text, with a weight of 3px.

The space beween the heading and the accent line is equal to the line height of the cap line. Any following text should also be the same distance.

# Lorem ipsum dolor sit amet

Lorem ipsum dolor sit amet, consectetuer adipiscing elit sed diam nibh

"This is a quote style example lorem ipsum dolor sit amet, adipiscing elit sed diam nonummy nibh"

Professor Jane Doe
Co-lead of the PRINCIPLE trial

This is a call to action example, click here to register interest

Button